# Three-phase conservator type oil-immersed distribution transformers - CoBk Serie

# from 50 up to 1000kVA for rated voltages 10kV/0.42kV, 50Hz




#### Main characteristics and features of CoBk serie

Three-phase conservator type oil-immersed distribution transformers **Design and installation characteristics:** 

- •indoor and outdoor use
- •continual operation at full load with ONAN cooling
- •frequency 50Hz
- •up to 1000m altitude
- •maximal ambient temperature of 40°C
- •thermal insulation class A

#### Applied standards and norms:

- IEC 60076 Power transformers
- EN 50464 Power transformers
- IEC 60296 Transformer oil



Electrical characteristics										
rated power (kVA)		50	100	160	250	400	630	1000		
rated voltage (kV) primary secondary		10								
		secondary				0.42				
rated insulation level (kV)			12/1.1 (LI75 AC28/LI0 AC3)							
HV tapping range (off-load)		±2x2.5%								
vector group			Yzn5			Dyn5				
losses (W)	no-load		125	210	300	425	610	860	1100	
105565 (11)	load (1)		875	1475	2000	2750	3850	5400	9500	
rated impedance voltage (%) (1)			4						6	
no load current (%) (2)			1.5	1.1	1	0.9	0.8	0.7	0.5	
voltage drop at full		cosφ=1	1.75	1.47	1.25	1.10	0.96	0.86	0.95	
load (%)		cosφ=0.8	3.56	3.41	3.28	3.85	3.10	3.03	4.31	
	load 100%	cosφ=1	98.00	98.32	98.56	98.73	98.89	99.01	98.94	
efficiency		cosφ=0.8	97.50	97.89	98.20	98.41	98.61	98.76	98.67	
(%)	load 75%	cosφ=1	98.35	98.61	98.81	98.95	99.07	99.18	99.14	
		cosφ=0.8	97.94	98.27	98.52	98.69	98.84	98.97	98.93	
noise level Lwa dB		47	49	52	55	58	60	63		

(1) - load losses and rated impedance voltage at 75°C

# (2) -for Un, 50Hz and for principal tapping

# description:

- •type with conservator
- •tank with corrugated walls
- •conductor material copper
- •magnetic circuit Step-Lap tehnology
- •transf. oil Mineral oil (Y 3000) acc. IEC 60296
- •terminals acc. IEC 529 IP00
  - HV porcelain bushing DIN 42531
  - LV porcelain bushing DIN 42530
- •anti-corrosive protection painting

# basic accessories:

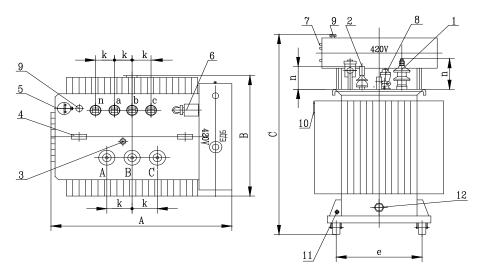
- •magnetic oil level indicator standard
- •contact thermometer -standard ≥ 250kVA
- •rollers standard
- buchholz relay standard ≥ 250kVA
- •dehydrating breather standard
- •thermometer pocket standard
- oil drain valve standard
- •earthing terminal (2pcs) standard
- •filling hole standard
- two lifting lugs standard

In case of special requirements for distribution transformers in accordance with IEC 60076 and EN 50464 beside this catalogue related to rated powers, design, electrical characteristics and accessories please contact us

Some data from this catalogue could be changed toward to evolution of standards, development of used materials and production proces

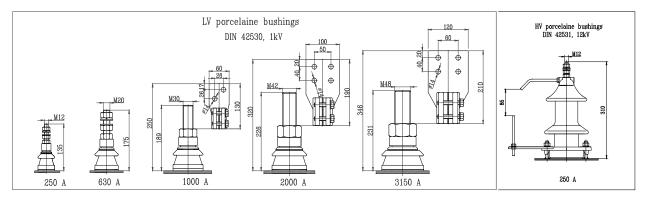
# Three-phase conservator type oil-immersed distribution transformers - CoBk Serie

# from 50 up to 1000kVA for rated voltages 10kV/0.42kV, 50Hz



- 1. H.V. Bushing
- 2. L.V. Bushing
- 3. Tap changer
- 4. Lifting lug
- 5. Contact thermometer
- 6. Buchholz relay
- 7. Oil level indicator
- 8. Dehydrating breather
- 9. Filling hole
- 10. Name plate
- 11. Earthing terminal
- 12. Oil drain valve

Dimer	nsions								
rated power		kVA	50	100	160	250	400	630	1000
A		mm	830	900	1000	1250	1370	1470	1770
В		mm	500	580	580	650	880	800	980
С		mm	1250	1300	1400	1470	1560	1740	1830
е		mm		520			620		800
k	HV	mm	265 275						
	LV	mm	100	100			140		160
n	HV	mm	293						
	LV	mm	135			175		250	320
Weigh	nts								
oil		kg	95	120	165	190	290	380	530
total	•	kg	410	580	790	1020	1520	1960	2650



#### Tests:

#### Routine tests:

- Measurement of winding resistance
- •Measurement of voltage ratio and phase displacement
- Measurement of short-circuit impedance and load loss
- Measurement of no-load loss and no-load current
- •Dielectric routine tests

#### Type tests:

- •Temperature-rise test
- Dielectric type tests

#### Special tests

- Dielectric special tests
- Determination of capacitances windings to earth, and between windings
- •Short-circuit withstand test
- •Determination of sound levels
- Measurement of windings insulation resistance to earth and/or measurement of dissipation factor (tanō) of the insulation

Remark: It is possible to perform other customer requested testings in accordance with relevant standards and norms. Remark: Optionally, HV and LV terminals in accordance with EN 50180, EN 50181, EN 50386 i EN 50387 (customer request).

Some data from this catalogue could be changed toward to evolution of standards, development of used materials and production proces